

MPX-225

2.5 Gigabit Ethernet Mini Card

User's Manual

Edition 1.2 2020/07/20





Packing List:


Please check the package content before you starting using the card.



1 x MPX-225 Mini-PCIe card



1 x Adapter LAN Cable (OALGLAN-A-20 / 1040617)



1 x LAN Adapter (BADPGLAND_A / 4120007011) (Include Bracket)





Index

1 <product specifications=""></product>	3
2 <block diagram=""></block>	4
3 <pin-out definition=""></pin-out>	5
4 <component placement=""></component>	7
4.1 < Connector Reference >	7
4.2 < LAN Adapter >	8
4.3 < Cable connection >	9
Contact information	10



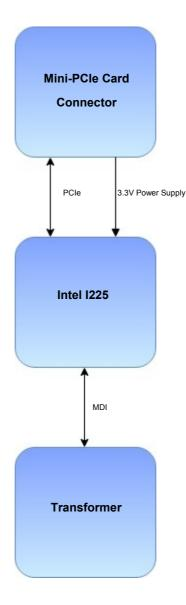
1 <Product Specifications>

Product Description

Host Interface	PCIe
Controller	Intel® Ethernet Controller I225
Dimension	30.00mm x 50.95mm
Weight	3g
Operating Cond	itions
Voltage	3.3V +/-5%
Temperature	0~55°C
Storage Temperature	-40~+85°C
General Specific	cations
Compliance	IEEE 802.3 Ethernet interface for 2500BASE-T 1000BASE-T,
Compliance	100BASE-TX, and 10BASE-Te applications (802.3, 802.3u, 802.3ab).
Transfer Rate	2500 Mb/s, 1000 Mb/s, 100 Mb/s, or 10 Mb/s
Support OS	Win10 RS5+ x64, Linux kernel 5.7



2 <Block Diagram>





3 <Pin-out Definition>

Pin No.	Definition	Basic Description	Туре
1	WAKE#	Power management event : open drain, active low Use to reactivate the PCI Express slot's main power rails and reference clocks. Connected internally to I350-AM2.	O/D
2	3.3V/3.3VAUX	3.3V/3.3AUX power supply	VCC
3	NC	Floating Pin, No connect to anything.	
4	GND	Ground.	GND
5	NC	Floating Pin, No connect to anything.	
6	NC	Floating Pin, No connect to anything.	
7	NC	Floating Pin, No connect to anything.	
8	NC	Floating Pin, No connect to anything.	
9	GND	Ground.	GND
10	NC	Floating Pin, No connect to anything.	
11	REFCLK-	Differential reference clock.	Input
12	NC	Floating Pin, No connect to anything.	
13	REFCLK+	Differential reference clock.	Input
14	NC	Floating Pin, No connect to anything.	
15	GND	Ground.	GND
16	NC	Floating Pin, No connect to anything.	
17	NC	Floating Pin, No connect to anything.	
18	GND	Ground.	GND
19	NC	Floating Pin, No connect to anything.	
20	NC	Floating Pin, No connect to anything.	
21	GND	Ground.	GND
22	PERST#	PCI express fundamental reset.	Input
23	HSIN0	Differential transmit.	Output
24	3.3VAUX	3.3AUX power supply.	VCC
25	HSIP0	Differential transmit.	Output
26	GND	Ground.	GND
27	GND	Ground.	GND
28	NC	Floating Pin, No connect to anything.	




29	GND	Ground.	GND
30	SMBCLK	SMBus clock signal.	Input
31	HSON0	Differential receive.	Input
32	SMB_DATA	SMBus data signal.	Input
33	HSOP0	Differential receive.	Input
34	GND	Ground.	GND
35	GND	Ground.	GND
36	NC	Floating Pin, No connect to anything.	
37	GND	Ground.	GND
38	NC	Floating Pin, No connect to anything.	
39	3.3VAUX	3.3AUX power supply.	
40	GND	Ground.	GND
41	3.3VAUX	3.3AUX power supply.	
42	NC	Floating Pin, No connect to anything.	
43	GND	Ground.	GND
44	NC	Floating Pin, No connect to anything.	
45	NC	Floating Pin, No connect to anything.	
46	NC	Floating Pin, No connect to anything.	
47	NC	Floating Pin, No connect to anything.	
48	NC	Floating Pin, No connect to anything.	
49	NC	Floating Pin, No connect to anything.	
50	GND	Ground.	GND
51	NC	Floating Pin, No connect to anything.	
52	3.3V/3.3AUX	3.3V/3.3AUX power supply	VCC



4 <Component Placement>

4.1 < Connector Reference >



Connector: CN_LAN Connector Type: 13-pin (13 x 1) , pitch : 1.25 mm ,DIP type Straight P.C.B Connector

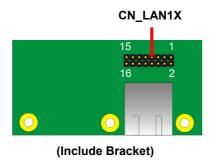
Pin	Description	Pin	Description
1	RTD00+	9	GND
2	RTD00-	10	RLINK2.5G0-
3	RTD01+	11	RLINK1G0-
4	RTD01-	12	RLINK0-
5	RTD02+	13	RACTLED0-
6	RTD02-		
7	RTD03+		
8	RTD03-		

Jumper: JMAC SPI Security strapping

Jumper Setting	Function
1-2	It can update Non-Volatile Memory via LAN tool
2-3	Enable SPI Security (Default)



4.2 < LAN Adapter >





CN_LAN1X:	
Connector Type:	
16-pin (8 x 2) 2.0 x 2.0 mm Straight Type Header	



Pin	Description	Pin	Description	
1	RTD0+	2	RTD1+	
3	RTD0-	4	RTD1-	
5	NC	6	GND	
7	RTD2+	8	RTD3+	
9	RTD2-	10	RTD3-	
11	GND	12	GND	
13	LINK1	14	Link100	
15	ACTLED1	16	Link1000	

Adapter LAN Connector: RJ45_1

RJ45 connector

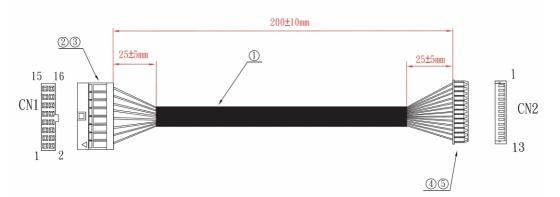


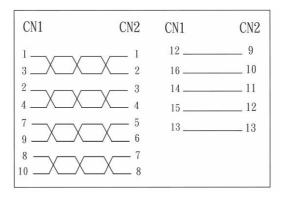
2500 Mb/s: Orange 10/100/1000 Mb/s: Green

Pin	1	2	3	4	5	6	7	8
Description	MDI0+	MDI0-	MDI1+	MDI2+	MDI2-	MDI1-	MDI3+	MDI3-



4.3 < Cable connection >





NO	DESCRIPTION	COLOR	Q' TY	UNIT
1	UL1571 28AWG		13	PCS
2	HOUING DP2.0 2*8P	BLACK	1	PCS
3	TERMINAL DP2.0		13	PCS
4	HOUSING MOLEX1.25 13PIN	WHITE	1	PCS
5	TERMINAL MOLEX 1.25		13	PCS



Contact information

Any advice or comment about our products and service, or anything we can help you please don't hesitate to contact with us. We will do our best to support you for your products, projects and business.

laiwan (Commate computer Inc.
	19F., NO.94, Sec. 1, Xintai 5 th Rd., Xizhi Dist., New Taipei
Address	City 22102, Taiwan.
TEL	+886-2-26963909
Website	www.commell.com.tw
	info@commell.com.tw (General information)
E-mail	tech@commell.com.tw (Technical Support)